

## **Popular Configurations**

Note: Always assemble configurations from right hand facing to left hand facing components.

## How We Measure

Height - measured from the highest point of the back pillow to the floor.

Depth - measured from the front edge of the seat cushion to the top of the back.

Width - measured from the widest point of the arm or arm pillow to the widest point of the opposite arm or arm pillow.

Arm Height - measured from the top of the arm to the floor.

Seat Height - measured from the crown of the seat cushion to the floor.

## Warranty

Wood Frames, Springs or Webbing - ten year warranty

Metal Frames - two year warranty under normal household use

Motion Reclining Mechanisms - seven year warranty

**Reclining Chairs, Sofabed Mechanisms** and Sofabed Mattresses - two year warranty

Seat Cushion Foam and Fibre-filled

Components - five year pro-rated warranty



2 SEATS STRAIGHT (1\_/3\_) 66 x 67" 168 x 170cm



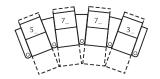
4 SEATS STRAIGHT (1\_/3\_/3\_/3\_) 125 x 67" 318 x 170cm



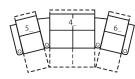
3 SEAT STRAIGHT (2\_/8\_/3\_)

83 x 67" 211 x 170cm 2 SEATS CURVED (5\_/3\_) 72 x 69"

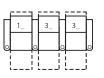
183 x 175cm



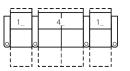
4 SEATS CURVED (5\_/7\_/7\_/3\_) 141 x 76' 358 x 193cm



4 SEATS CURVED (5\_/4\_/6\_) 130 x 72" 330 x 183cm

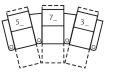


3 SEATS STRAIGHT (1\_/3\_/3\_) 96 x 67" 244 x 170cm



4 SEAT STRAIGHT (1\_/4\_/1\_) 119 x 67"

302 x 170cm



3 SEATS CURVED (5\_/7\_/3\_) 107 x 71" 272 x 180cm

Γ	2_	3_	h
0			
G			
	i J	i	ļ.

2 SEATS STRAIGHT (2\_/3\_) 59 x 67" 150 x 170cm